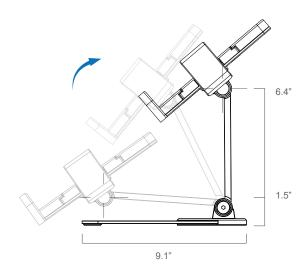
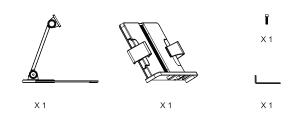
PRODUCT HEIGHT



INSTALLATION HARDWARE





This product contains small parts,keep these away from children.

WARRANTY SERVICE

Never worried when you choose viozon products We offer the best after-sale service to our customer, it only takes few minutes.

Just send you name and order number to



US: service@vio-zon.com EU: support@vio-zon.com

And then you will get a complete service like The installation guide, Technical support, New product iteration, buy New similar products in advance, promotions, and warranty service from Viozon.

FEEDBACK

Share it?

Let us know with a customer review.

Viozon is focus on high-standard product, we believe Customer drive our product upgrades. And write a review that sharing your experience will help other customers , and this will give us great encouragement and confidence.

And if you have any questions, please feel free to contact us without hesitate.

FOR HELP PLEASE CONTACT US:





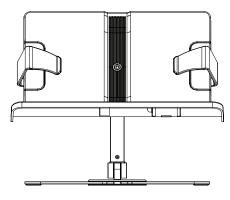


Facebook: Viozon E

US: service@vio-zon.com EU: support@vio-zon.com

www.vio-zon.com


viozon®



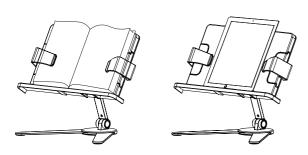
AP-7VB User Manual



Scan QR code below for more products from viozon



Applicable to books, magzines, and tablets, etc.

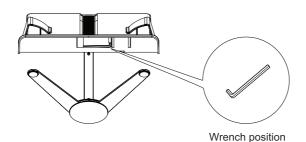


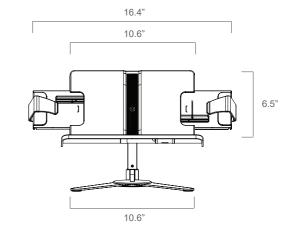
Align the bookshelf panel with the hole on the suppot arm's top, and then tighten screws with a wrench.



 \wedge

After connecting the bookshellf panel and the support arm, please check if two items are fastened in order to prevent device sliding.







To adjust tilt tension of the bookshelf please use a wrench to unscrew a little.



